Alteration of Vehicle

Process Flow of Alteration of Vehicle

Step 1 Home Page: Enter Vehicle Registration Number

Applicant Enter the Vehicle Registration number to avail **"Alteration of Vehicle"** service. And move the application to next stage.



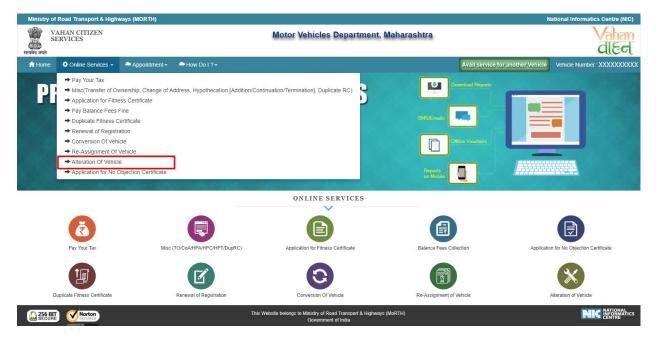
Step 2 Click on Proceed button

Applicant click on the proceed button and enter the next stage.



> Step 3 To Avail Application "Alteration of Vehicle"

Applicant selects the **"Alteration of Vehicle"** service from the drop down "Online Services" menu.



Step 4 Enter Chassis Number and Mobile Number

Now, after selecting "Alteration of Vehicle", service applicant has to fill Chassis number and mobile number.

Ministr	y of Road Transport & High	ways (MORTH)					National Informatics Centre (NIC)
्रि सत्यमेव जयते	VAHAN CITIZEN SERVICES			Motor Vehicles Depa	artment, Maharashtra		Vahan dleel
🔒 Hom	ie 🔅 Online Services 🚽	Appointment -	Arrow Do I ? -			Avail service for another Vehicle	e Vehicle Number :XXXXXXXXX
							Instructions For Alteration Of Vehicle
			Alteration Of Vehicle				
			Registration No. •		Chassis No.(Last 5 digit) •		
			XXXXXXXXXX		XXXX		
			Enter Mobile Number				
			XXXXXXXXXX	Generate OT	ſP		
				Shor	w Details		

Step 5 Click on Generate OTP

Click on the **"Generate OTP"**, button and you can proceed further.

Minis	try of Road Transport & High	ways (MORTH)				National Informatics Centre (NIC)
्रि सत्यमेव ज	VAHAN CITIZEN SERVICES यते			Motor Vehicles Department, Maharashtra		Vahan dieel
nth	ome 🔹 Online Services 🚽	Appointment -	Arrow Do I ? -		Avail service for another Vehicle	Vehicle Number : XXXXXXXXX
						Instructions For Alteration Of Vehicle
			Alteration Of Vehicle Registration No. •	Chassis No.(Last 5 digit) •		
			XXXXXXXXXXX Enter Mobile Number XXXXXXXXXXX	XXXX Generate OTP Show Details		

Step 6 OTP Generation

Here, OTP will be generated and sent to mobile number provided by applicant, also pop up message will be shown.

Ministry	of Road Transport & High	ways (MORTH)					National Informatics Centre (NIC
स्त्यमेव जयते	VAHAN CITIZEN SERVICES			Motor Vehicles Dep	artment, Maharashtra		Vahar ପାର୍ଟେ
📌 Home	e 🗘 Online Services 🗸	Appointment -	➡ How Do I ?-			Avail service for another Vehi	cle Vehicle Number : XXXXXXXX
			Atteration Of Vehicle Registration No. • XXXXXXXXXXX Enter Mobile Number XXXXXXXXXXXX				Instructions For Atteration Of Vehicle

Step 7 Enter Generated OTP

Applicants enter the received OTP as given below.

Ministr	y of Road Transport & High	ways (MORTH)			National Informatics Centre (NIC)
सत्यमेव जयते	VAHAN CITIZEN SERVICES			Motor Vehicles Department, Maharashtra	Vahan died
🔒 Hom	e 🔅 Online Services 🗸	Appointment -	- How Do I ? -		Avail service for another Vehicle Vehicle Number : XXXXXXXXX
					Instructions For Alteration Of Vehicle
			Alteration Of Vehicle		
			Registration No. • XXXXXXXXXX Enter Mobile Number XXXXXXXXXXX	Chassis No (Last 5 digit) - XXXX Re-Generate OTP(Last Chance)	
				Enter OTP XXX Show Details Reset	

Step 8 Clicks on Show Details

Click on the show details button to proceed further.

Ministry of Road Transport & Highways (MORTH)		National Informatics Centre (NIC)
VAHAN CITIZEN SERVICES	Motor Vehicles Department, Maharashtra	Vahan dleel
🕈 Home 🛛 🛱 Online Services 👻 🚔 Appointment 🗸	A How Do I ? -	Avail service for another Vehicle Vehicle Number :XXXXXXXX
		Instructions For Alteration Of Vehicle
	Atteration Of Vehicle Registration No. • Chassis No (Last 5 digit) • XXXXXXXXXXX Enter Mobile Number XXXXXXXXXXXX Red-Generate OTPP(Last Chance) Enter OTP XXXX Show Details Reset	

Step 9 Vehicle Details: Application Data Entry

Now, Verify the Vehicle details, Select the required application to which applicant want to apply. Now filled the all details required by the application form as given below.

VAHAN CITIZEN SERVICES	Motor Vehicles De	epartment, Maharash	ıtra		Vaha dite
t Home 🔹 Online Services 🗸 🚔 Appointment 🗸 🚔 How Do I ?			Avail serv	rice for another Vehicle	Vehicle Number : XXXXXX
cle No. XXXXXXXXXX				In	structions For Alteration Of Veh
/ehicle Details Owner Deatils Insurance Details					
Vehicle Alteration					
Chassis No •	Vehicle Class		Vehicle Category		
XXXXXXXXXX	XXXXXXXXXX	-	XXXXXXXXXX		-
Engine No •	Body Type -		Seating Capacity -		
XXXXXXXXXX	XXXXXXXXXX		X		
Standing Capacity •	Sleeper Capacity -		No of Cylinders •		
0	XXX		X		
Unladen Weight (Kg.) •	Laden Weight (Kg.) -		Horse Power		
XXX	XXX		XXXX		
Fuel -	Color -		Wheelbase		
PETROL	XXX		XXXX		
Cubic Capacity •	Fitness Date(upto)		AC Fitted -		
XXX	XX-XX-XXXX		NO		-
Audio Fitted •	Video Fitted -		Height(mm)		
NO	XXX	•	XXXX		
Length(mm)	Width(mm)		(
XXX	XXX				
	Fee Panel				
S.No. Description	Fee Amount	Fine Amo	ount	To	tal Amount
1. XXXXXXXXX	XXXX		0.0		XXXX
Grand Total:	XXXX		0.0		XXX

Payment Reset

Step 10 Verify the Owner Details

Now, verify the owner details

Ministry	Ministry of Road Transport & Highways (MORTH) National Informatics Centre (NIC)						
्रि सत्यमेव जयते	VAHAN CITIZEN SERVICES	Motor Vehicles I	Department, Maharashtra	Vahan died			
🔒 Home	: 🌣 Online Services 👻 🚔 Appointment 🗸 🚔 How	v Do 1 ? -	Avail se	vice for another Vehicle Vehicle Number : XXXXXXXXXX			
Vehicle No	. XXXXXXXXXX			Instructions For Alteration Of Vehicle			
Vehicle	Details Owner Deatils Insurance Details						
Own	er Information						
Owner	Name	Son/Wife/Daughter of	Engine No				
XXXX	XXXXXX	XXXXXXXXXX	XXXXXXXXXX				
Purchas	se/Delivery Date	Vehicle Class	Body Type				
XX-X	X-XXXX	XXXXXXXXXX	XXXXXXXXXX				
Maker		Maker Model	Unladen Weight (Kg.)				
XXXX	XXXXXX	XXXXXXXXXX	XXXXXXXXXX				
Laden \	Neight (Kg.)	Seating Capacity	Manufacture Year				
XX		XX	XX				
Sleeper	Capacity	Standing Capacity	Chassis No				
XX		XX	XX				
	ation Date	Vehicle Type	Vehicle Category	le Category			
XX-X	X-XXXX	XXXXXXXXXX	XXXXXXXXXX				
Fitness	Valid Upto						
XX-X	X-XXXX						
		Fee Par	nel				
S.No.	Description	Fee Amount	Fine Amount	Total Amount			
1.	XXXXXXXXXX	XXXX	0.0	XXXX			
	Grand Total:	XXXX	0.0	XXXX			
	Total Payable Amount (In Rs): XXXX						

Payment Reset

Step 11 Verify the Insurance Details

Verify insurance details, Edit if insurance expire.

Ministry o	f Road Transport & Highways (MORTH)					N	ational Informatics Centre (NIC)
	/AHAN CITIZEN ERVICES		Motor Vehicles D	epartment, Maharash	tra		Vahan dieel
🔒 Home	🌣 Online Services 🚽 🔎 Appointment 🚽 🖣	How Do I ? -			Av	ail service for another Vehicle	Vehicle Number : XXXXXXXXX
Vehicle No.	XXXXXXXXXXX					In	structions For Alteration Of Vehicle
Vehicle D	etails Owner Deatils Insurance Details						
Insura	nce Details						
Insuranc	e Type *		Insurance Company -		Policy No -		
XXXX	XXXXXX	-	XXXXXXXXXX	•	XXXXXXXXXXX		
Insuranc	e from (DD-MMM-YYYY) *		Insurance upto (DD-MMM-YYYY) -		Insurance Declared	Value •	
XX-X	XX-XXXX		XX-XXX-XXXX		XXXXX		
*Declara	tion: Insurance details entered by me here are corre	ct					
	,)
			Fee Panel				
S.No.	Description		Fee Amount	Fine Amoun	ıt	Total	Amount
1.	XXXXXXXXXX		XXXX		0.0		XXXX
	Grand T	otal:	XXXX			0.0	XXXX
			Payment	Total Payable Am	ount (In Rs): XXXX	(

Step 12 Application Payment

Now click on payment button to proceed the online payment through payment gateway.

Ministry	Ministry of Road Transport & Highways (MORTH) National Informatics Centre (NIC)							
	VAHAN CITIZEN SERVICES		Motor Vehicles Department, Maharashtra					
🔒 Home	🌣 Online Services 👻 🚔 Appointment 🗸 🚔 How				Avail s	ervice for another Vehicle	Vehicle Number : XXXXXXXXX	
Vehicle No	. XXXXXXXXXX						nstructions For Alteration Of Vehicle	
Vehicle	Details Owner Deatils Insurance Details							
Insu	ance Details							
Insuran	ce Type -	Ins	surance Company -		Policy No •			
XXXX	XXXXXX	•	XXXXXXXXXX	•	XXXXXXXX			
	ce from (DD-MMM-YYYY) *		surance upto (DD-MMM-YYYY) *		Insurance Declared Valu	e •		
	XX-XXXX		XX-XXX-XXXX		XXXXX	-		
)				
*Decla	ation: Insurance details entered by me here are correct							
			Fee Panel					
S.No.	Description		Fee Amount	Fine Amour	nt	Tota	I Amount	
1.	XXXXXXXXXX		XXXX		0.0		XXXX	
	Grand Total:		XXXX		0.0		XXXX	
				Total Payable Am	nount (In Rs): XXXX			
			Payment	Reset				

Step 13 Successful Message Box Appear

Confirm to move the application to next stage.

- D-	ransport & Highways (MORTH) CITIZEN ES		Motor Vehicles De	partment, l	Maharashtra		N	lational Informatics Centre (
nicle No. XXXXX	XXXXX	How Do I ? +		_	_	Avail	service for another Vehicle	Vehicle Number XXXXXX
Insurance Detail Insurance Type - XXXXXXXXXXX Insurance from (DE XX-XXX-XXXX	D-MMM-YYYY) •		Insurance Compan XXXXXXXXXXX Insurance upto (DD XX-XXX-XXXXX		T)	olicy No • XXXXXXXX surance Declared Va XXXX	lue -	
S.No.	Description		Fee Amount	-	Fine Amount	_	To	tal Amount
1.	XXXX Grand To	tal:	XXXX XXXX			0.0	.0	XXXX XXX
				Reset	Total Payable Amo	unt (In Rs): XXXX		

Step 14 ONLINE FEE PAYMENTS: PAYMENT GATEWAY

Make payment button will allow you to select payment gateway. Select **"SBIePAY"** payment gateway for the e-payment.

🛢 e-VAHAN			
		PAYMENT GATEWAY	
	Payment ID: Amount: Select Payment Gateway:	XXXXXXXXXXXXXXXX Rs XXXX SBIePay	Vahan die
	the candidate's account but the same has ne automatically refunded, through the payment 3. The refund for fees shall be governed as per by the concerned Regional Transport Office.	e applicant, by any chances if the amount is deducted from of been credited to Government account it will be gateway. Rule 284 of Maharashtra Motor vehicles Rules 1989 1958 e provision of section 9 of Maharashtra Motor vehicles Tax	
	I accept terms and conditions.	Continue	
	Powered by	National Informatics Centre. All Rights Reserved.	


Step 15 Click on the Checkbox "I accept terms and conditions" and Continue

Now, Accept terms and conditions by selecting the checkbox and then click on "Continue" button.

🖲 e-VAHAN		TRANSPORT & HIGHWAYS nment of India	
	PA	NYMENT GATEWAY	
	Payment ID: Amount: Select Payment Gateway:	XXXXXXXXXXXXXXXXX Rs. XXXX SBIePay	Vahan dled
	 The application fees once paid is refundable only if During the process of making payment by the appl the candidate's account but the same has not beer automatically refunded, through the payment gates The refund for fees shall be governed as per Rule by the concerned Regional Transport Office. The refund for taxes shall be governed by the prov Act, 1958 by the concerned Regional Transport Of 	licant, by any chances if the amount is deducted from n credited to Government account it will be way. 284 of Maharashtra Motor vehicles Rules 1989 1958 rision of section 9 of Maharashtra Motor vehicles Tax	
	I accept terms and conditions.		
	Powered by Nation	nal Informatics Centre. All Rights Reserved.	

Step 16 Payment Gateway: Selecting Bank

Now, this will open new page containing list of banks associated with SBIePAY.



Step 17 Proceed further

22-11-2017

22-11-2017

Select your bank and then click on "proceed" button.

Transaction Details	Order Number XXXXXXXXXXXXXXXXXXXX	Amount XXXX INR + Convenience Fee if applicable will be charged you.
Payment Details		
CASH Net Banking	State Bank of Hyderat	bad has merged with State Bank of India. Please use State Bank of India link.
Credit Card		Other Banks SBIePay Test Bank
		Proceed

Step 18 Proceed further as per the gateway

In this sample page, select "Pay Now" option.

Order Number		INR + Convenience F	Fee if applicable will be charged to
Trans GST	saction Amount saction Proccessing Fe Amount to be Paid	XXXX INR ee XX INR XX INR XXXX INR	nk of India link.
	TransGST	XXXXXXXXXXXXXXXXXXXXXXXXXXXXXXXXXXXXXX	XXXXXXXXXXXXXXXXXXXXXXXXXXXXXXXXXXXXXX

Step 19 Proceed Transaction

In this sample page, select "Successful" option.

<u>SBIePAY Test Bank</u>					
OrderNumber :	XXXXXXXXXX				
Amount :	XXXX				
Successful	Decline				

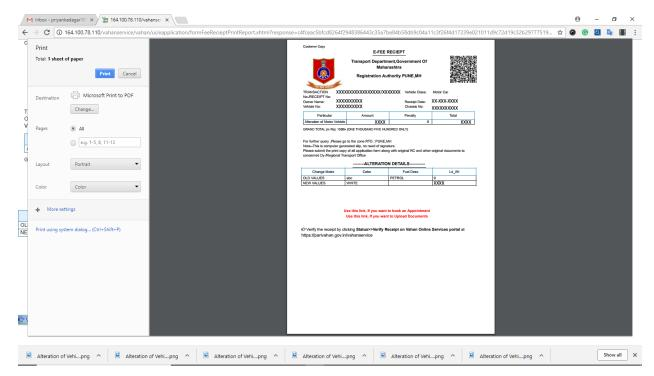
Step 20 Successful Transaction Fee Receipt

If bank status is success then transactions get approved and fee receipt will be generated

		RECIEPT			
Transport Department, Government Of Maharashtra					
	Registration Authority PUNE,MH				
TRANSACTION No./RECEIPT No:	XXXXXXXXXXXXXXXXXXXXXXXXXXXXXXXXXXXXXX		XXXXXX		
Owner Name:	XXXXXXXXXX		XXXXXXXXXX		
Vehicle No:	XXXXXXXXXX	Chassis No:	XXXXXXXXXX		
Particular	Amount	Penalty	Total		
Alteration of Motor Vehicle	XXXX	0	XXXX		
		N DETAILS			
Change Mode	Color	Fuel Desc	Ld Wt		
			-		
OLD VALUES	abc	PETROL	0		
	abc WHITE	PETROL	-		
OLD VALUES NEW VALUES		Print Owner Details	0		

Step 21 Print Application letter

Application letter generated, now applicant can take the Print as required.



Thank You